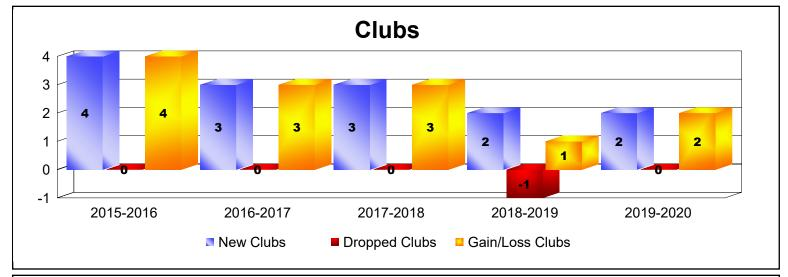
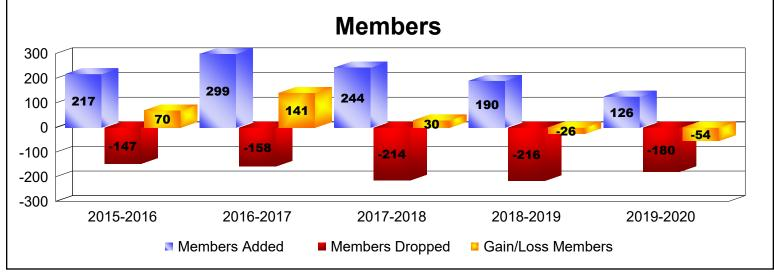
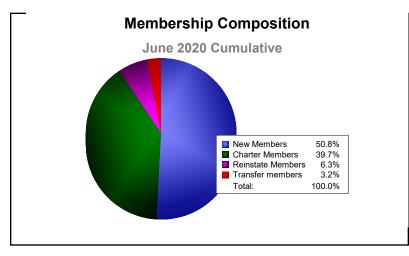
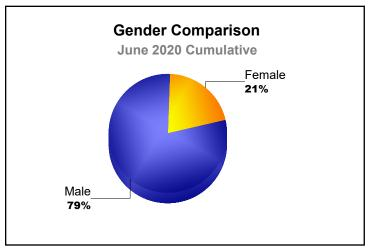
District 403 A4 As of June 2020 Cumulative

Year	New Clubs	Dropped Clubs	Gain/ Loss Clubs	New Members	Charter Members	Reinstate Members	Transfer Members	Total Member Added	Total Members Dropped	Gain/ Loss Members
2015-2016	4	0	4	97	107	13	0	217	-147	70
2016-2017	3	0	3	190	88	16	5	299	-158	141
2017-2018	3	0	3	148	82	9	5	244	-214	30
2018-2019	2	-1	1	123	59	7	1	190	-216	-26
2019-2020	2	0	2	64	50	8	4	126	-180	-54
Average	3	0	3	124	77	11	3	215	-183	32









MBR0065 Page 1 of 1 7/7/2020 3:45:22AM